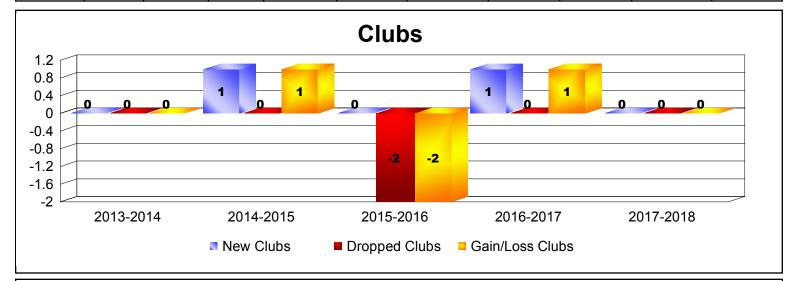
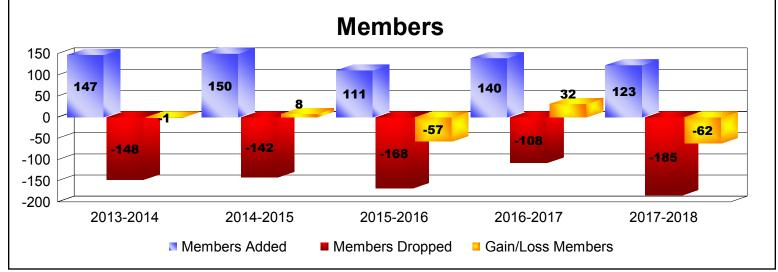
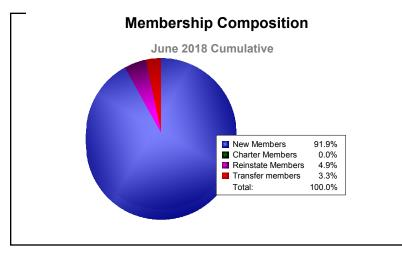
District 33 A

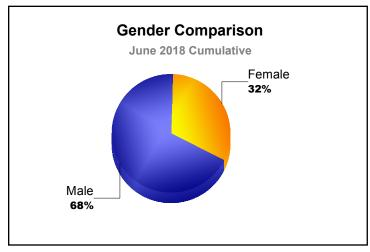
As of June 2018 Cumulative

Year	New Clubs	Dropped Clubs	Gain/ Loss Clubs	New Members	Charter Members	Reinstate Members	Transfer Members	Total Member Added	Total Members Dropped	Gain/ Loss Members
2013-2014	0	0	0	135	1	7	4	147	-148	-1
2014-2015	1	0	1	120	25	2	3	150	-142	8
2015-2016	0	-2	-2	101	2	2	6	111	-168	-57
2016-2017	1	0	1	113	24	1	2	140	-108	32
2017-2018	0	0	0	113	0	6	4	123	-185	-62
Average	0	0	0	116	10	4	4	134	-150	-16









MBR0065 Page 1 of 1 8/27/2018 9:21:31AM